

ROYAL VOPAK EELCO HOEKSTRA, CHAIRMAN & CEO 16 JUNE 2016

Vopak employee witnessing the commissioning of the Vlissingen LPG expansion project

FORWARD LOOKING STATEMENTS



The presentations contain 'forward-looking statements', based on currently available plans and forecasts. By their nature, forward-looking statements involve risks and uncertainties because they relate to events and depend on circumstances that may or may not occur in the future, and Vopak cannot guarantee the accuracy and completeness of forward-looking statements.

These risks and uncertainties include, but are not limited to, factors affecting the realization of ambitions and financial expectations, developments regarding the potential capital raising, exceptional income and expense items, operational developments and trading conditions, economic, political and foreign exchange developments and changes to IFRS reporting rules.

Vopak's outlook does not represent a forecast or any expectation of future results or financial performance.

Statements of a forward-looking nature issued by the company must always be assessed in the context of the events, risks and uncertainties of the markets and environments in which Vopak operates. These factors could lead to actual results being materially different from those expected, and Vopak does not undertake to publicly update or revise any of these forward-looking statements.

Ο

Ο

Changing market dynamics – outlook oil, chemicals and gas flows

Mega trends impacting economies and end-markets relevant to Vopak

Looking back at 400 years of history

Historic overview \bigcirc

SUMMARY

KEY TOPICS

• Value creation journey

Strategic pillars – what we believe in and why

- Growth, operational and customer leadership \bigcirc
- Fit for the future \bigcirc

Looking forward with confidence

Capital Markets Days 2016



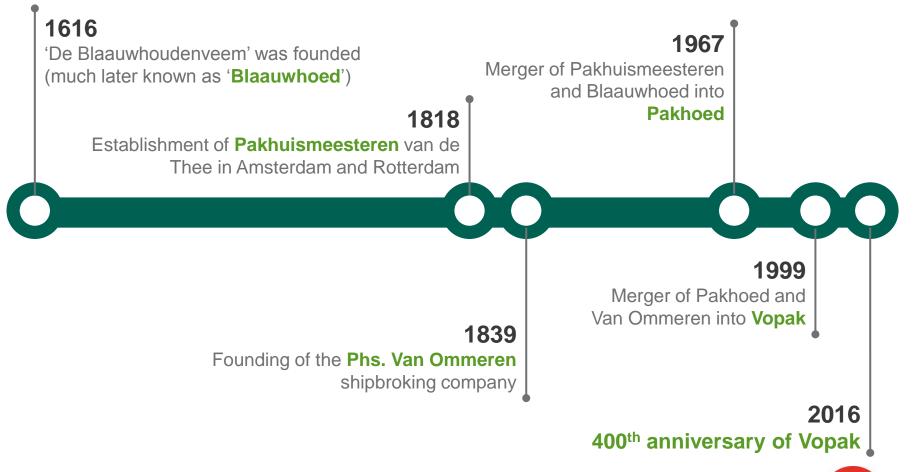


LOOKING BACK 400 YEARS OF EXPERIENCE





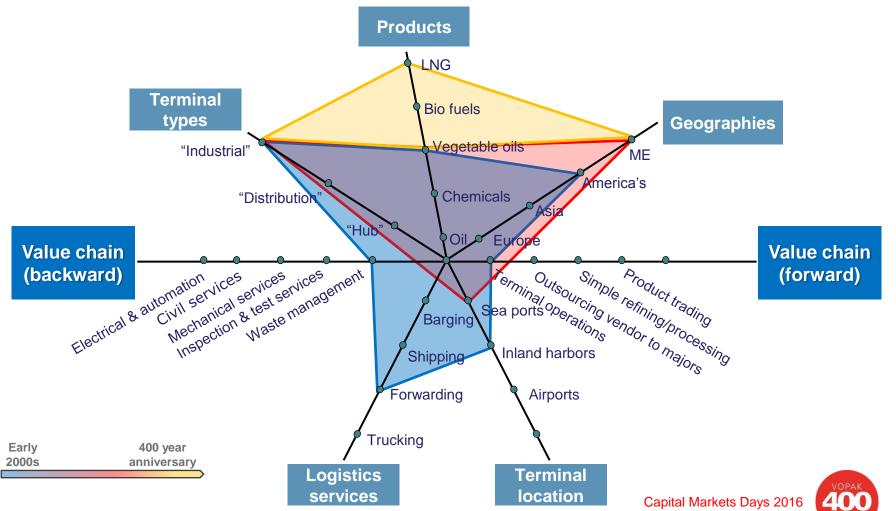
HISTORIC OVERVIEW VOPAK AND ITS MAIN PRECURSORS



Vopak

VALUE CREATION JOURNEY SUPPORTED BY CLEAR CHOICES AND FOCUS





STRATEGIC PILLARS STRIVING TO BE THE PARTNER OF CHOICE



Organizational alignment

- Divestment program
- Selective growth via the four strategic terminal types



- Safety and sustainability
- Front line execution
- Operational efficiency



- Market intelligence
- Key account management
- General terms and conditions

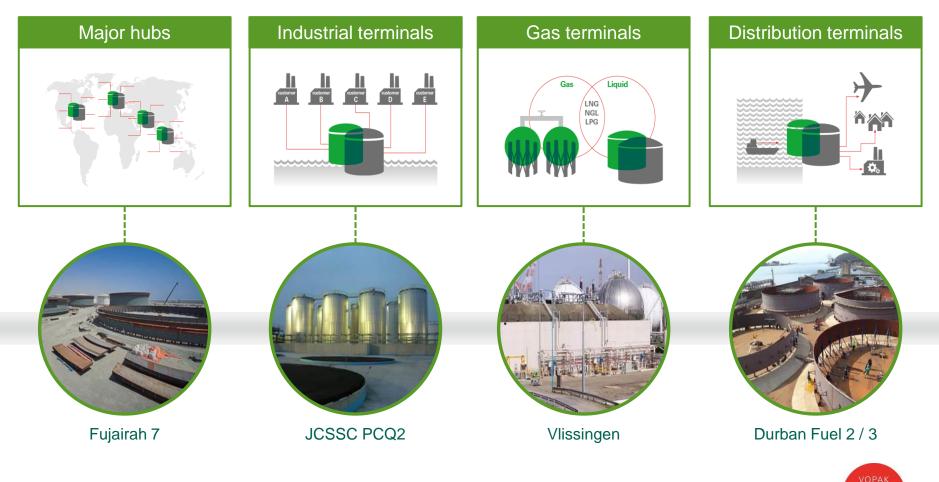
Capital Markets Days 2016



Growth leadership

GROWTH LEADERSHIP TERMINAL PORTFOLIO CRITERIA





OPERATIONAL LEADERSHIP WHAT WE BELIEVE IN



- Minimizing process and personal incidents
- Reducing the cost to society and environment

2. Effectiveness

- Maximizing operational productivity
- Reducing the cost of our customers value chain

3. Efficiency

- Active monitoring of assets
- Optimized sustaining capex programs
- Reducing Vopak's cost of operations





Vopak

OPERATIONAL LEADERSHIP EXAMPLES FROM THE NETHERLANDS







Dedicated systems Europoort, Rotterdam




LNG break bulk GATE, Rotterdam



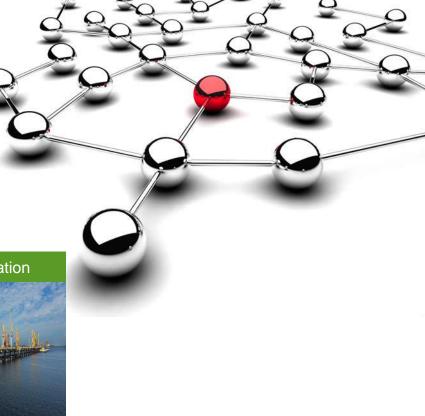
Pipeline connection Botlek-TTR, Rotterdam



New loading station Vlaardingen



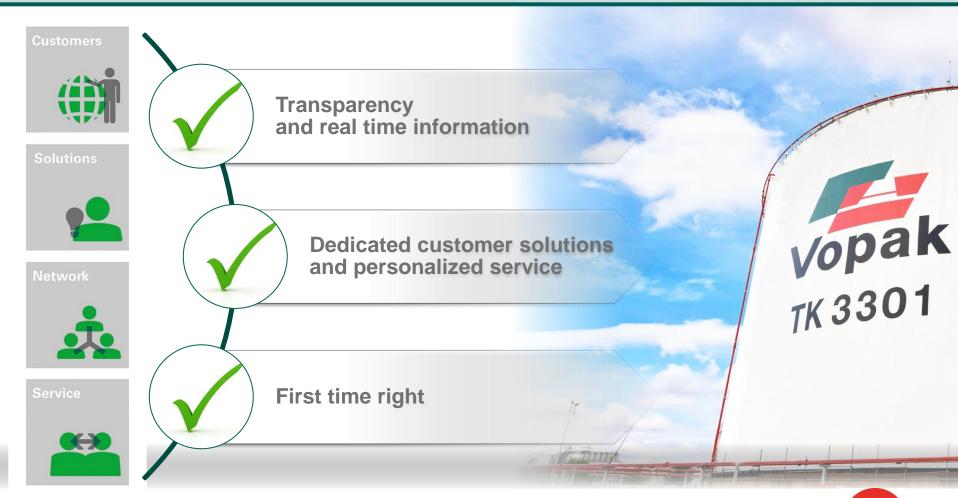
Flow meters Westpoort, Amsterdam





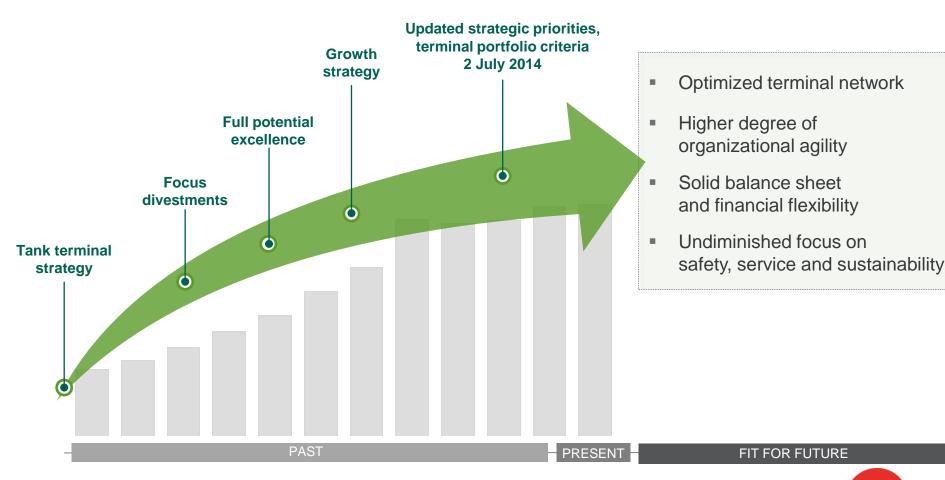
CUSTOMER LEADERSHIP EFFECTIVENESS OF OUR SERVICES



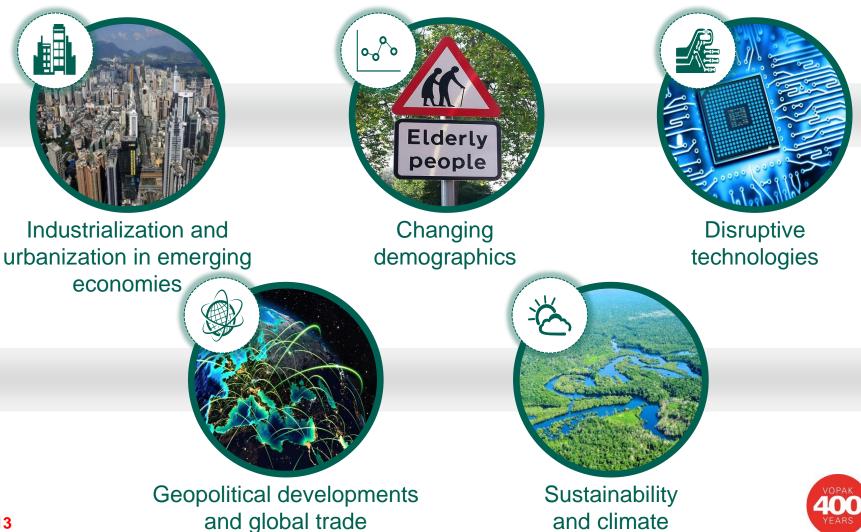


FIT FOR THE FUTURE PERFORMANCE, AMBITION AND POTENTIAL





MEGA TRENDS Vopak INFLUENCING THE ECONOMIC EVOLUTION OF THE WORLD



IMPACT ON END-MARKETS FUTURE GROWTH IN THREE AREAS



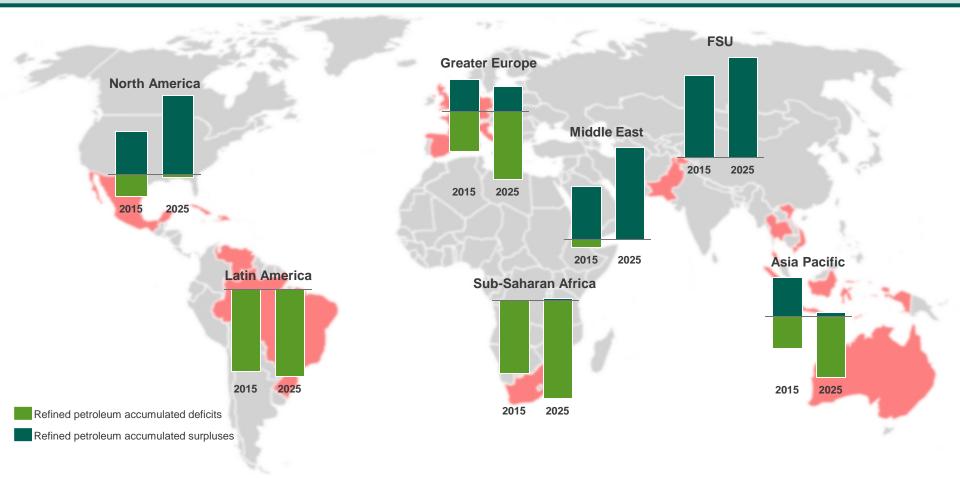






REFINED PRODUCTS OUTLOOK IMBALANCES EXPECTED TO INCREASE





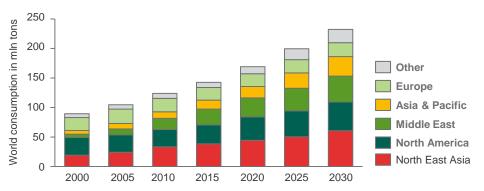
NOTE: Countries that are indicated red have shorts that increase with more than 2.5 million tons or have structural logistics constraints **SOURCE**: Wood Mackenzie product markets long-term outlook H2 2015



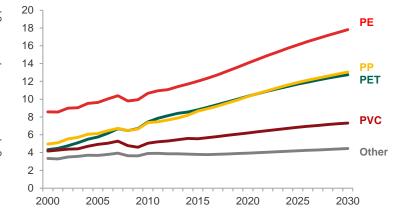
CHEMICALS OUTLOOK 2030 STRONG GROWTH ETHYLENE CAPACITY



Ethylene Capacity Growth



Plastics usage per capita increases for all key polymers





LlondellBasell's La Porte, Texas, plant – one of the many (future) petrochemical expansions in the U.S.

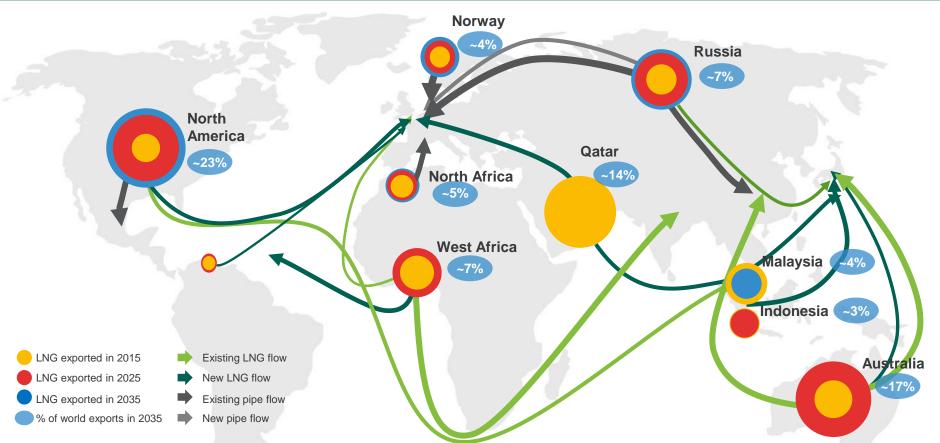


NOTE: PET includes PET resins and fibers; Other includes PS, EPS, ABS, PC. SOURCE: IHS 2015

16

THE CHANGING WORLD OF LNG REBALANCING OF THE MARKET





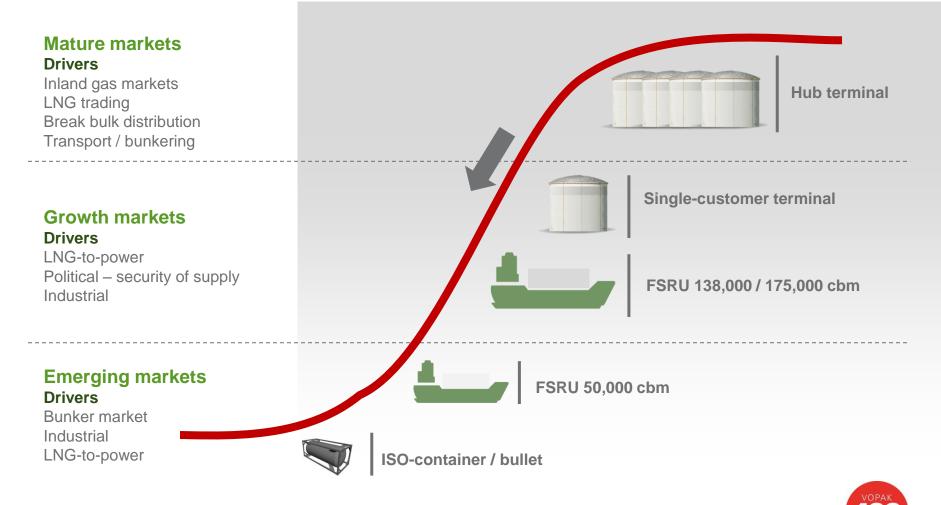
NOTE: The size of the circles depicts the supply forecasts for 2015, 2025 and 2035 for the largest LNG exporters. The sequence of concentric circles represents the growth dynamic of the exporter. Existing exporters that are forecast to expand (such as Australia and the US) have yellow circles (2015) within red and/or blue circles. Existing exporters that are forecast to decline (such as Malaysia or Indonesia) have blue (2035) or red (2025) circles surrounded by yellow (2015). New exporters with no 2015 exports are shown as red circles surrounded by blue

SOURCE: ICIS (2015) & MJMEnergy/Interfax (2015)

Capital Markets Days 2016



VOPAK'S LNG STRATEGY REVIEWING ADDITIONAL SERVICE OFFERINGS



KEY TAKE AWAYS FIT FOR THE FUTURE



- Vopak's extensive history shows ability to stay relevant and open-minded towards changes in society
- Our strategic pillars continue to be key value drivers
- Well-positioned to continue to create value at existing locations and capture future growth opportunities
- Continuing to be aware of mega trends and future flow developments regarding all major liquid commodities
- Vopak sees significant need for infrastructure in the next decade



QUESTIONS AND ANSWERS



